

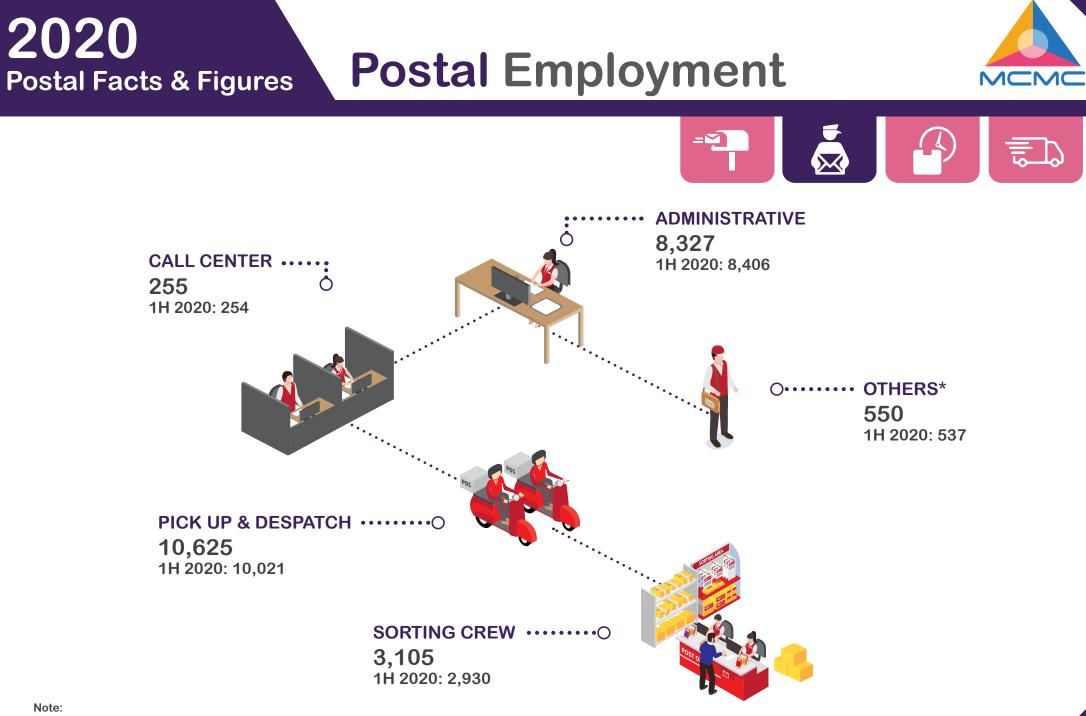
2021©MCMC. All rights reserved.

2020 **Postal Infrastructure Postal Facts & Figures** -2 **KEDAH** PERLIS ····· 35 10 **WP LABUAN** 21 0 **KELANTAN PULAU PINANG** 8 **POST OFFICE** 32 45 SABAH 1 16 **BY STATE TERENGGANU** 32 16 \sim 21 PERAK 53 PAHANG 39 23 42 Legend: SARAWAK **SELANGOR URBAN: 507 (National)** • JOHOR 39 93 RURAL: 303 (National) 56 44 **MELAKA** 19 31 31 0 WP KUALA LUMPUR **NEGERI SEMBILAN** 60 19 0 21 Note: 1. Number of post offices include post offices and mini post offices **WP PUTRAJAYA**

2 0

2021©MCMC. All rights reserved.

MCMC



*Others include supervisor of postmen and wakil posmen

2020 **Postal Facts & Figures**

Postal Traffic







NUMBER OF LETTER POST ITEM ('000)

DOMESTIC 456,868.0 2019: 596,529.7

DOMESTIC

2019: 1,053.2

462.8

INTERNATIONAL 30,899.5 2019: 43,223.8

INTERNATIONAL

3.493.0

2019: 1,949.1



NUMBER OF INSURED PARCEL ('000)

DOMESTIC 0.2 2019: 0.3

NUMBER OF ADVERTISING ITEM ('000)



NUMBER OF REGISTERED ITEM ('000)

NUMBER OF EXPRESS ITEM ('000)

DOMESTIC **INTERNATIONAL** 19,262.0 1,812.4 2019: 16.730.9 2019: 3.901.6



DOMESTIC 5,955.8 2019: 7,491.0

NUMBER OF ORDINARY PARCEL ('000)

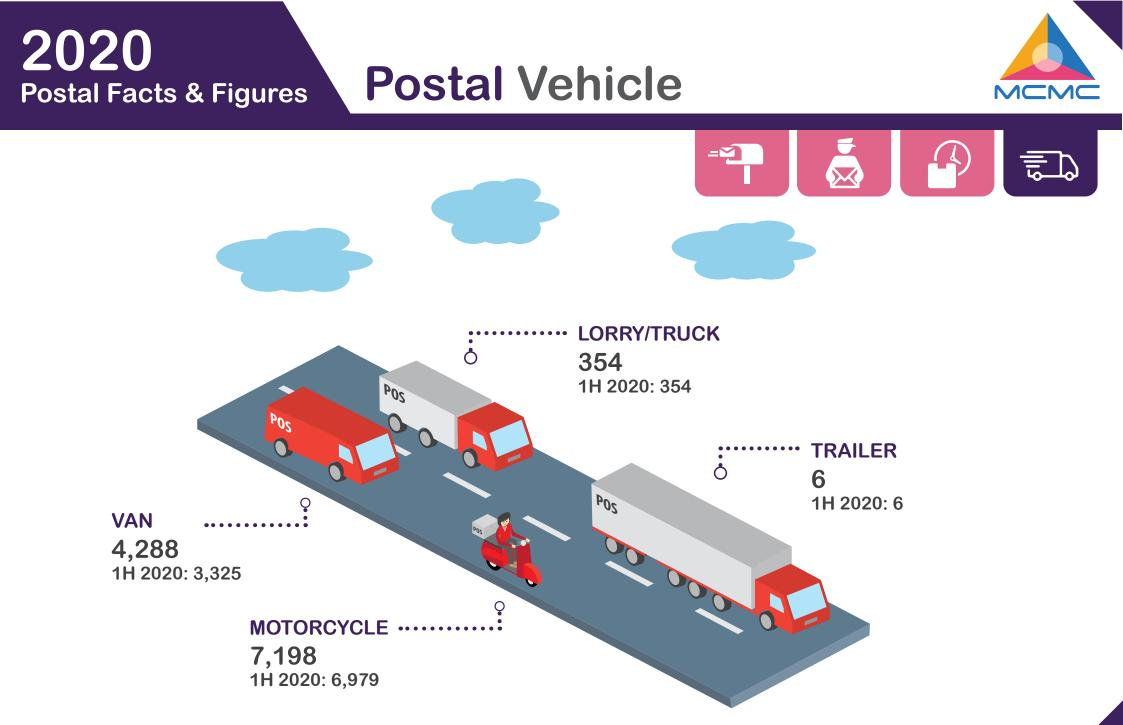
DOMESTIC **INTERNATIONAL** 793.6 234.3 2019: 945.6 2019: 330.6

NUMBER OF POST FREE ITEM ('000)

DOMESTIC 2.321.9 2019: 1,191.6

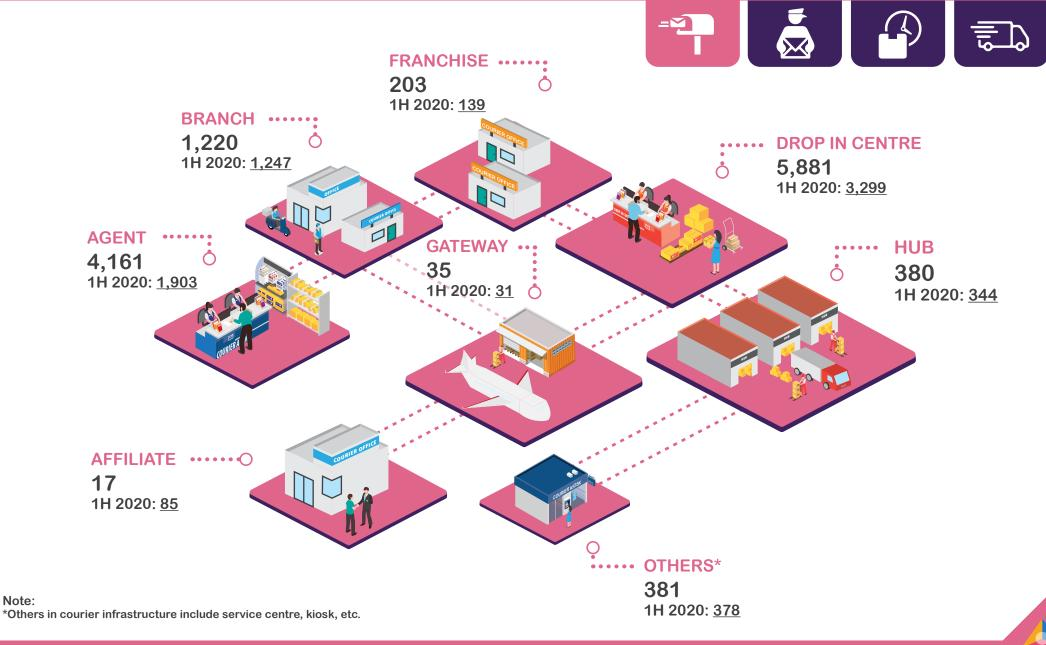


2021©MCMC. All rights reserved.

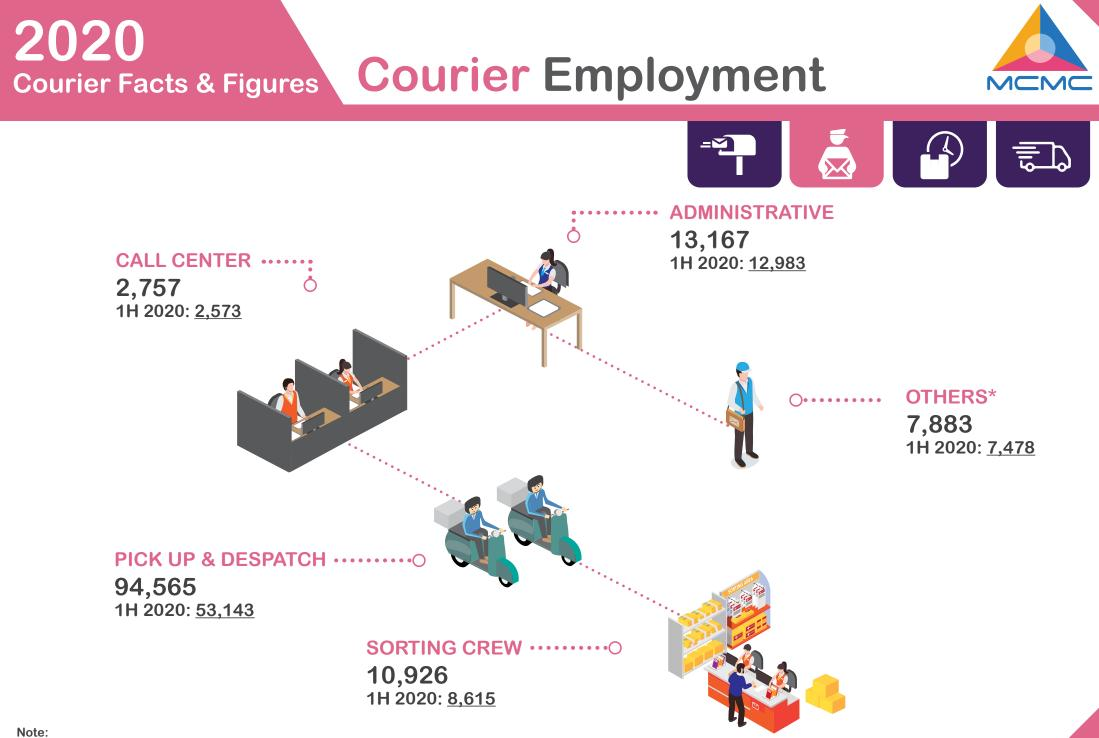


*Number of vehicles refer to vehicles owned by postal service provider and vehicles owned by outsource contractors/individual related to postal and courier activities

2020 **Courier Infrastructure Courier Facts & Figures** MCMC

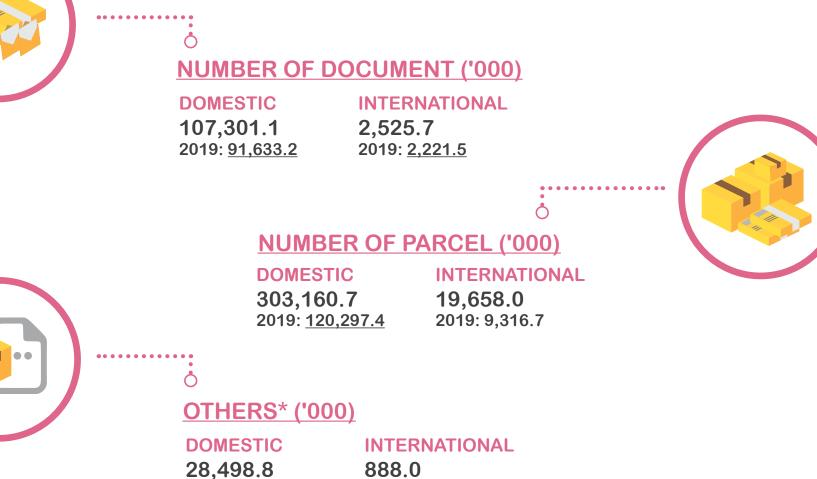


Note:



*Others in courier employment include employees in sales, marketing, finance, internship and non-operational, etc.

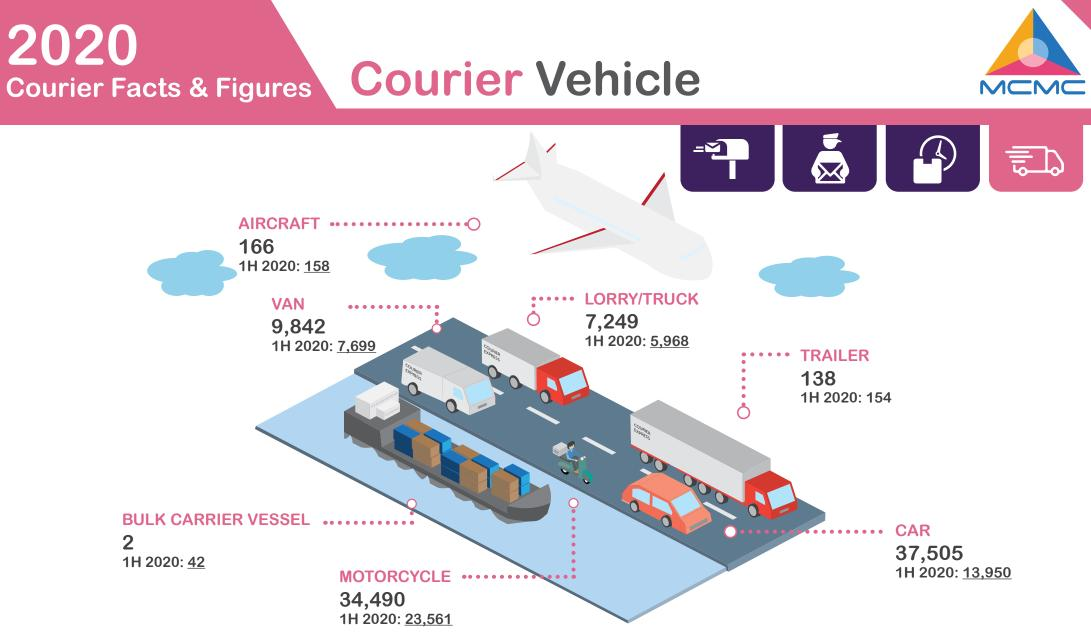
2020 Courier Facts & Figures Courier Traffic



2019: 724.7

2019: 23,445.3





Note:

Vehicles refer to vehicles owned by courier companies, outsource vehicles and staff personal vehicles for courier activities

Note:

1. In 2020, statistics on courier services were collected from 106 courier licensees and postal service provider.

2. Published as at Dec 2020.

3. Revised figures are underlined.

For further inquiries please contact Statistics and Data Intelligence Department MCMC at, statistics@mcmc.gov.my

